

GRADE 4 TEACHER RESOURCE: ANSWER KEYS

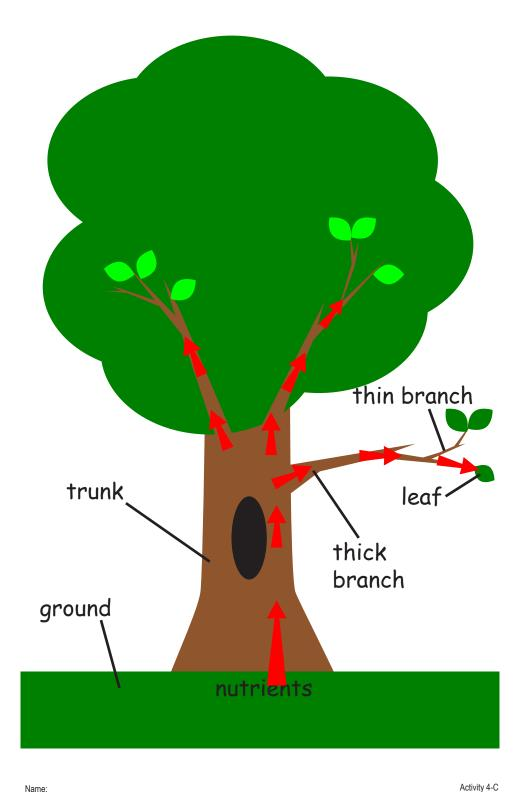
- 4–C Anatomy: How to Feed a Tree (worksheet)
- 4–D Anatomy: How to Feed a Heart (worksheet and guides)



Activities for the Classroom

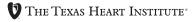
Draw and color a tree and then label its parts. Trace the path of nutrients from the roots to the leaves.

ANATOMY ANSWER KEY How to Feed a Tree



©2023 THE TEXAS HEART INSTITUTE www.texasheart.org

Name:

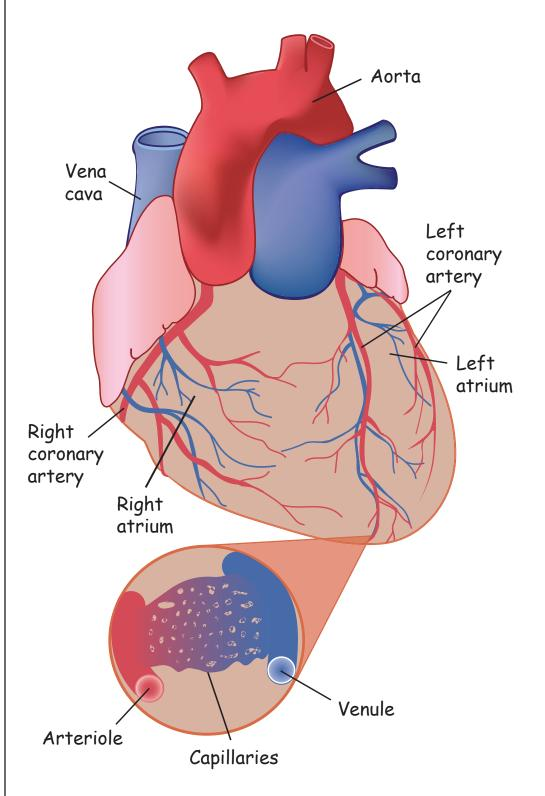


Project Heart

Activities for the Classroom

Color and label the heart including the aorta, vena cava, right and left atria, and right and left coronary arteries, arteriole, venule and capillaries.

ANATOMY ANSWER KEY HOW TO FEED A HEART



©2023 THE TEXAS HEART INSTITUTE www.texasheart.org

Name: _____ Activity 4-D