

GRADE 1 TEACHER RESOURCE: ANSWER KEYS

- 1–C Where is Your Heart? (worksheet)
- 1–F Connect the Dots (worksheet)
- 1–G Word Search (worksheet)
- 1–H Word Scramble (worksheet)



Project Heart

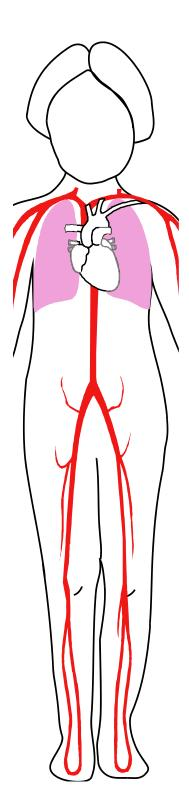
Activities for the Classroom

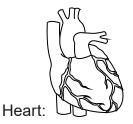
Do you know where your heart is located?

In the picture, draw the heart and lungs in their proper location. On the blank lines, write what the heart and lungs do.

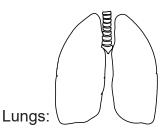
CHALLENGE: Draw the arteries. (Here's a hint: arteries carry blood to the rest of the body.)

ANATOMY ANSWER KEY WHERE ARE YOUR HEART AND LUNGS?





The heart pushes or pumps blood through the body.



The lungs breathe in needed air and breathe out used air.





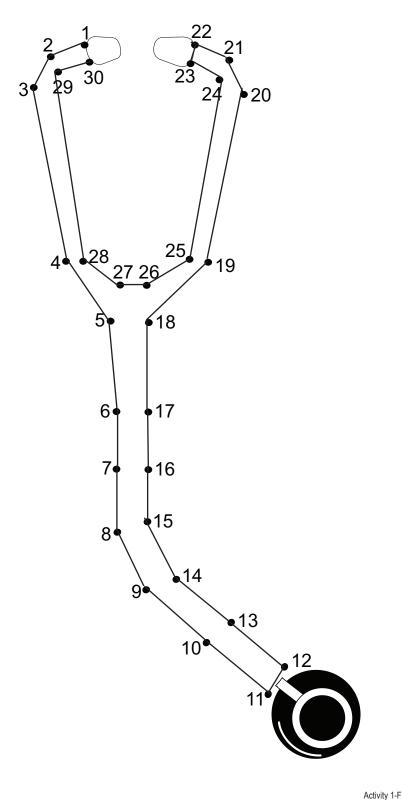
Activities for the Classroom

Connect the dots.

Connect all the dots to create a special instrument your doctor uses to listen to your heart.

What is it?

ACTIVITY ANSWER KEY Connect the Dots



©2023 THE TEXAS HEART INSTITUTE www.texasheart.org

Name:



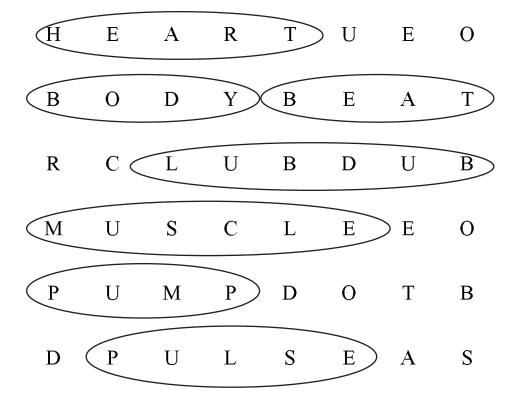


Activities for the Classroom

Listed below are 7 words that are hidden in the puzzle. Can you find them all?

BEAT BODY HEART LUB DUB MUSCLE PULSE PUMP

ACTIVITY ANSWER KEY WORD SEARCH



Activity 1-G



Rearrange the letters to form new words.

ACTIVITY ANSWER KEY WORD SCRAMBLE



Name: